Sant Nirankari Public School, Malviya Nagar Holiday Homework(2020-21) Class- III

Subject - English

Note- Make a separate notebook to do the homework.

- Reading improves vocabulary ,so read the given chapters.[a) Chapter -1 'The selfish Giant' b) Chapter -5 'Healthy Food' c) Poem: 'My Elephant is Missing' and d) Seen Poem

 -' If I Knew'
- 2. Draw a tree and write five sentences on the 'Importance of Trees'.
- 3. Recite and learn the poem 'My Elephant is Missing'
- 4. Make some butter milk for yourself and your family .Drink it as it will keep you fresh and make you strong. Click the pictures and paste it on A4size sheet or make a video while doing the activity and send it to the Whats app group. Write this activity step by step on an A4size sheet. Refer to page no.60 from the Main Course Book.
- 5. List the names of healthy foods. Cross out the unhealthy foods.



- 6. Make a table mat and draw or paste the pictures of any of the following topics and label it as well.
- i) Healthy food (Example- vegetables and fruits etc.)
- ii) Parts of a plant with a slogan (Example-Save Trees, Grow more trees etc)
- iii) Good habits (Example washing hands, brushing teeth etc.)
- 7. Make a chart paper or A4 size sheet on:
 - a. Noun: common(example -boy, dog etc.) and proper(Example Sunny, Tommy etc)
 - b. Noun: singular (example-flower, lion etc.) and plural (flowers, lions etc.)

- 8.Learn and revise all the given work of literature as well as of grammar.
- 9. Do all the exercises of lesson- 2.Sentences , 3. Questions ,6. Nouns ,7.Nouns: Common and Proper and 8. Nouns: Singular and Plural in the Grammar Book .

Holiday Homework

Class 3

E.V.S

Summer Break (1st June - 30th June)

Tree of life

Chapter 1 - My Family and I

Chapter 6 – Birds

Chapter 7 – Children at Work

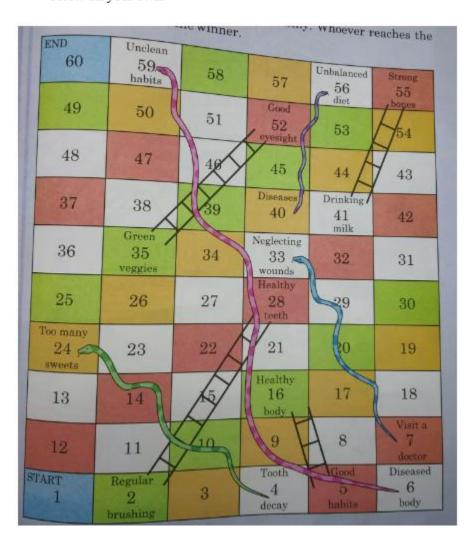
Chapter 8 - The Games We Play

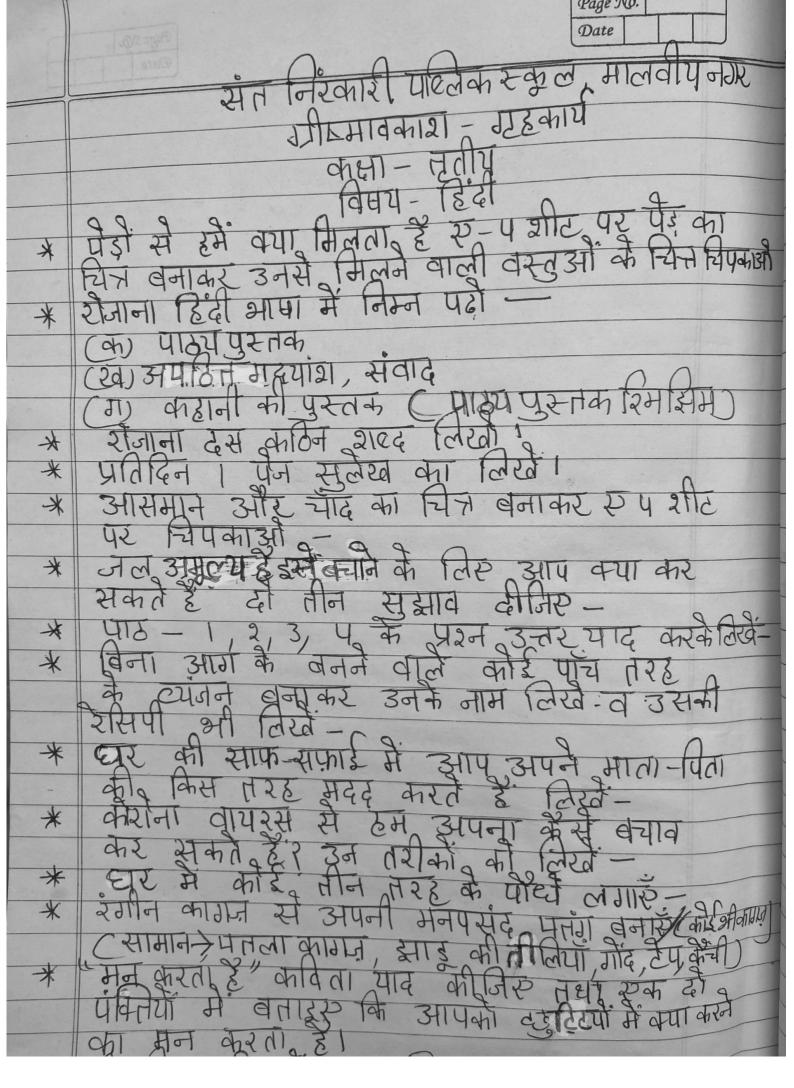
Chapter 16 – Ways of Travelling

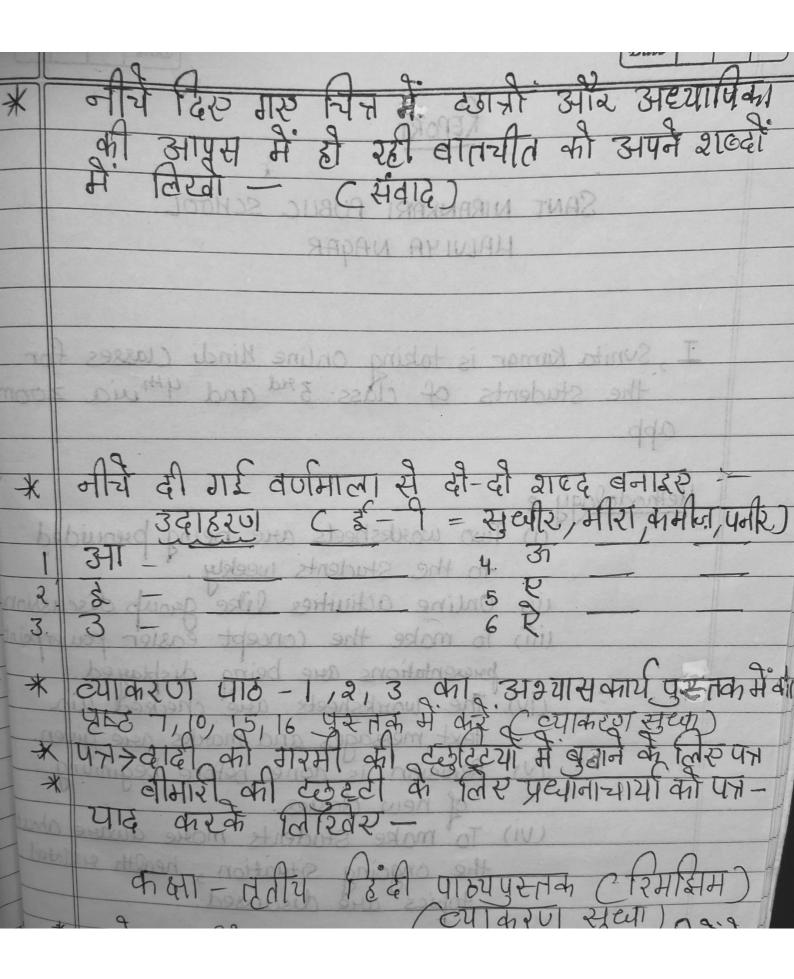
- 1. Read all the listed chapters thoroughly and write 15 difficult words from each chapter.
- 2. Learn and write all worksheets in a notebook.
- 3. Do pages 14, 15, 16, 46, 51, 58, 112 and 113 in the book.
- 4. Make 5 beautiful and colourful flashcards on each topic
 - a. My family
 - b. Types of work
 - c. Means of Transport
 - d. Games
 - e. Birds
- 5. Find 10 means of Transport from the word grid.

Н	E	L	I	С	0	P	T	E	R
S	H	Ι	P	В	E	T	R	A	M
В	U	S	X	W	C	P	A	M	Q
0	R	K	Z	P	Y	A	Ι	0	J
A	U	T	0	D	C	C	N	Y	M
T	В	R	K	0	L	A	P	T	V
S	С	0	0	T	E	R	D	P	G

Complete your Snake and Ladder game using cardboard, paper and colours as shown below on your own.









SANT NIRANKARI PUBLIC SCHOOL

MALVIYA NAGAR

CLASS - 3

SUBJECT- MATHS

Book- WOW MATHS (Revised Edition)

Holidays homework Tips -

- All the work must be done in a separate notebook.
- Parents are requested to only guide their children while doing the worksheet.
- Originality of the work will be appreciated.

1. Revise:

Chapter 1- Numbers to 10,000 (Page 11 to 29)

Chapter 2- Addition (Page 31 to 43)

Chapter 6- Whole and Parts: Fractions (Page 112 to 127)

- 2. Make a chart on roman numerals (Page 27) 1 to 50.
- 3. Learn and write multiplication tables from 1 to 12 on a chart or A4 Sheet.
- 4. Write number names from 1 to 1000. Example 1- One, 2 Two, 3- Three and so on...
- 5. Make a model of wall clock.
- 6. Make table mat of geometrical shapes from A4 sheet (Circle, Square, Triangle & Rectangle)
- 7. Do two sums each of addition & subtraction daily.

Note : Complete all worksheets neatly & keep them in a well labelled folder.

Write your name & class on each worksheet.

SANT NIRANKARI PUBLIC SCHOOL Malviya nagar Drawing Holiday homework

1. Draw a beautiful bouquet and make flowers using fork. 2. Draw a peacock using blow painting. 3. Make party eye mask with the help of colored sheets and decorate it. 4. Make a cloth bag with old clothes and button. 5. Make an airplane piggy bank with the help of pepsi bottle.

Computer

- * Collect the pictures and paste them in A4 size Coloured sheet.
- 1. Memory Devices
- 2. Output Devices
- 3. Input Devices
- 4. Types of Computer
- * Learn Q/Ans, Fill in the blanks of lesson 1 and 2.